



JUST FLOAT



Born between the banks of the Po river & the Motor Valley we grew up on Ven-To cycle route where we design, test and build our recumbent trikes.

Taking inspiration from our land we developed a tilting trike that allow us floating between the high banks of the river and to comfy and safely face the road and the journeys that our land put in front of us.

The project took 10 years and 10.000 kilometres to be accomplished but now here we are, ready to:


#JUSTFLOAT







With our trike you can choose to drive in fixed or in tilting mode and you can improve your balance-skills



The lying position avoids the useless energy expenditure caused by muscular tension: the back, arms and shoulders are completely relaxed, because they do not have to support the weight of the body



Being lower than a classic bike, any possible impact is reduced. On the roads safety depends instead on the amount of attention that the cyclist is able to attract towards himself. With a trike you are always the center of attention and drivers are more careful



A tilting trike is something peculiar that you have to try to understand how fun can be, floating through the roads is an unique experience that change the point of view and the prospective of your journey



CHECK THE VIDEO «HOW TO LEARN»









We suggest to firstly try our product on an empty and wide area, more space you have more easier will be



At first we suggest to take seat, put both feet on the ground and take confidence with the tilting command (black/red lever on the left handlebar) and with the gears (right handlebar)




If point 1 are 2 are accomplished we suggest to start to drive in tilting mode (push the black lever on the left handlebar) and put a low gear.



Less tips we give more easier will be the learning process. The only tip we usually give at the first start is to keep a good initial speed and never stop riding, the tilting has a limit so if you continue to ride and you do not find immediately the balance the worst thing it may happen is to ride in circle

COMPANY PROFILE | RECUMBENT TILTING TRIKE: VENTO TT

SEAT
Alligit with Ventisit cover:
ergonomic, breathable,
adjustable




WHEELS
Schwalbe Ria Apple 20













+80% of the components are manufactured in Italy. The trike is assembled in Luzzara (RE), Italy



We directly provide after sales services (assistance, spare parts, etc.)

We directly weld and paint aluminum on which we have a direct quality control



E-POWERED VENTO TT

Total length: 2190 mm
Total width: 670 mm
Total height: 980 mm

Adjustments: for user from 160cm up to 200cm height

Pedal axle height: 535 mm

Traction: rear with double freewheel

Crankset: 170 mm 36 teeth

Wheels: 20"

Frame: aluminimum

Motor: Oli Sport Plus 82 nM

Battery: Dalen 36V 13A

Battery charger: Li-ion output 42V 2A

Motor support levels: 5

Display: OLI high vision HD

Handlebar: adjustable

Titling system: rear mechanical

Gears: Shimano 9 speed 11/34

Rear derailleur: Shimano

Seat: Aligit with Ventisit cover, adjustable in height

Front shock absorber: Capa RST Rear shock absorber: Rock shox

Rear brakes: hydraulic discs with parking control

Front brake: V-Brake
Total weight: 34 kg
Total transportable weight: 140 kg



Via lotti 74 - Luzzara (RE) 42045, Italy <u>www.zarabike.com</u> Email: <u>info@zarabike.com</u> Phone: 0039 348 7308674

VAT: 02884550357